

"Your power partner"

http://www.globtek.com/iso-certificates.php

Delivering leading edge, innovative power solutions for more than 30 years....

Model:GTM96600-65VV.V-P3(SR with fixed Plug 3 pin)

Г

	CD with fixed Dlug 2 min)
GTM96600-65VV.V-P3(SR with fixed Plug 3 pin)
Information	
Model Number	GTM96600-65VV.V-P3(SR with fixed Plug 3 pin)
Description	GTM96600-65VV.V-P3(SR with fixed Plug 3 pin), ICT / ITE / Medical Power Supply/Class 2/Household Power Supply, 60601-1-4th Ed. , Potted/Encapsulated in plastic housing, Regulated Switchmode AC-DC Power Supply AC Adaptor, , Input Rating: 100-240V~, 50-60Hz, See "Blade/Cord Installed" section. Contact GlobTek for customization requests such as Molded country plugs, Molex or TE connectors, or IEC connectors mounted on any type of cable in any customer specified lengths., Output Rating: 65 Watts, Power rating with convection cooling (W) , 5-54V in 0.1V increments, Approvals: cETLus UL1310 (36V only); UKCA; CB 61158; IP68; S-Mark IEC/EN 60601-1; UL 1310; Morocco;
Model Picture	
Agency Documents	http://www.globtek.info/certs/GTM96600-TZ/
CE EC-Declaration	https://www.globtek.com/pdf/ec_declaration/a0O0c00000PhunwEAB
RoHS/RoHS2 Declaration	https://www.globtek.com/pdf/rohs_cert/a0O0c00000PhunwEAB
REACH Declaration	https://www.globtek.com/pdf/iso_certificates/REACH.pdf
Conflict Minerals Declaration	https://www.globtek.com/pdf/conflict-minerals.pdf



http://www.globtek.com/iso-certificates.php

Delivering leading edge, innovative power solutions for more than 30 years....

Model:GTM96600-65VV.V-P3(SR with fixed Plug 3 pin)

Туре	Potted/Encapsulated in plastic housing
Technology	Regulated Switchmode AC-DC Power Supply AC Adaptor
Category	ICT / ITE / Medical Power Supply/Class 2/Household Power Supply
Input Voltage	100-240V~, 50-60Hz
I/P Amps (A)	1.5A
Wattage (W)	65.0
Vout Range (V)	5-54
Efficiency Level	USA DOE Level VI / Eco-design Directive 2009/125/EC, (EU) 2019/1782
Ingress Protection	IP68
Size (mm)	114.81*57.11*39.00

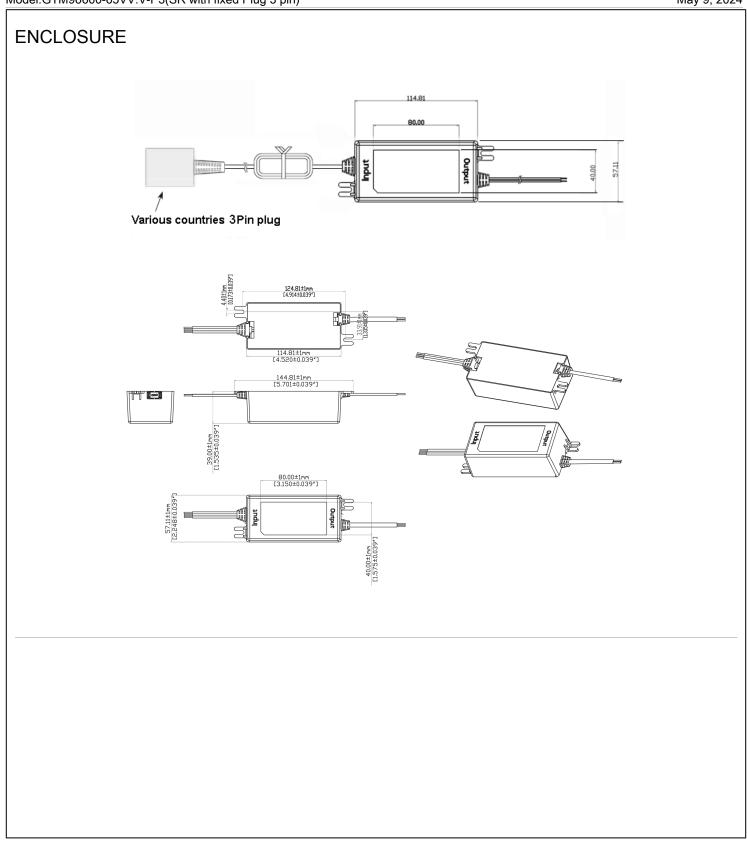


http://www.globtek.com/iso-certificates.php

"Your power partner"

Delivering leading edge, innovative power solutions for more than 30 years....

Model:GTM96600-65VV.V-P3(SR with fixed Plug 3 pin)





http://www.globtek.com/iso-certificates.php

"Your power partner"

Delivering leading edge, innovative power solutions for more than 30 years....

ATING TABLE	/.V-P3(SR with fixed Plu	<u> </u>		May 9,
				250
Iodel Number	Voltage	Amps(A)	Watts(W)	RFQ



http://www.globtek.com/iso-certificates.php

Delivering leading edge, innovative power solutions for more than 30 years....

lodel:GTM96600-65VV.V-P3(SR with	fixed Plug 3 pin)	May 9, 20
SPECIFICATIONS		
Input		
Input Voltage:	Specified: 90-264VAC, Nameplate: 100-240VAC 100% rated load current for 90-264VAC 85% rated load current for 85-264VAC 100% rated load current for 110-370VDC	
Input Frequency:	Specified: 47-63Hz, Nameplate: 50-60Hz	
No Load Input Power:	<75mW @ 230VAC (EU CoC Tier 2 compliant) for ≤ 49W rating <150mW @ 230VAC (EU CoC Tier 2 compliant) for > 49W rating	
Inrush Current:	30A/60A max. (cold start @ 115V/230VAC)	
Efficiency:	DoE Level VI and EU CoC Tier 2 compliant	
Output		
Turn-on Delay:	1 second max. @ 115VAC and full load	
Output Regulation:	± 5% (measured at output connector)	
Line Regulation:	± 0.5% typ. (measured at output connector)	
Ripple:	1% or 100mV, whichever is greater (using a 47 μ F low-ESR cap + 0.1 μ F c capacitor, measured @ 20MHz BW, at output connector)	ceramic
Transient Response:	5% max. deviation, 1ms typ. recovery time (with 40% to 70% load step)	
Hold-up Time:	8ms typ. (nominal input voltage and full load)	
Power Indicator:	Green LED	
Protections		
Input Protection:	MOV transient suppressor, input line fusing	
Over-Current Protection:	110 - 160% of rated output current, auto-restart, current limit range deterr output power rating, not de-rated power rating	mined by norma
Short-Circuit Protection:	Auto-restart	
Over-Voltage Protection:	110 - 130%, latched off, cycle AC to reset	
Over-Temperature Protection:	On-chip temperature sensor (integrated in primary-side switching controll Tj = ~140°C, latched off, cycle AC to reset	er), shut down a
Environmental		
MTBF:	1,500,000 hours @ 25°C ambient, full load (Telcordia SR-332, Issue 3)	
Operating Temperature:	-20°C to 40°C (full load)	
Storage Temperature:	-30°C to 80°C	
Humidity:	0% to 95% relative humidity, non-condensing	
Altitude:	5000m	

PROPRIETARY INFORMATION

PROPRIETARY OF GLOBTEK, INC. ANY REPRODUCTION, DISCLOSURE OR USE OF THIS DRAWING, IN WHOLE OR IN PART, IS HEREBY PROHIBITED EXCEPT AS SPECIFIED IN WRITING BY GLOBTEK, INC. https://www.globtek.com/ds/dt8Q9v4k4HK/Z6PeG6hNP6x.html



http://www.globtek.com/iso-certificates.php

"Your power partner"

Delivering leading edge, innovative power solutions for more than 30 years....

Cooling:	Convection	
RoHS:	Complies with EU 2011/65/EU and China SJ/T 11363-2006	
Note 1:	Regarding operating temperature a. See below de-rating table for output power capability at alternate temperat b. Extended low-end temperature range available as a custom option	ure
Safety		
Dielectric Withstand Voltage:	4000VAC or 5656VDC from input to output 3000VAC or 4242VDC from input to earth (Class I models only)	
Touch Current:	Class I: 20µA max. Class II: 85µA max. Class II F2: 20µA max.	
Earth Leakage Current	Class I: 300µA max. Class II: N/A	
Means of Protection:	2 x MOPP	
Output Isolation Options:	Class I: C6 or C14 inlet (output negative tied to Earth contact) Class II: C8 or C18 inlet Class II FE: C6 or C14 inlet (output isolated from Earth contact) Review isolation options by reading our white paper <u>PSU Isolation and Identi</u>	t <u>y</u> .
Earth Continuity Test:	< 0.1 Ω between earth pin (on AC inlet) and PCB termination point (Class I m	odels only)
Compliant Standards:	See listing at end of this datasheet for specific standards	
EMC		
	Medical: EN60601-1-2, 4th edition Emissions: EN55032, EN61000-6-3, EN61000-6-4, CISPR11, CISPR22 Immunity: EN55024, EN61000-6-1, EN61000-6-2	
	Emissions: EN55032, EN61000-6-3, EN61000-6-4, CISPR11, CISPR22	
Applicable Standards:	Emissions: EN55032, EN61000-6-3, EN61000-6-4, CISPR11, CISPR22 Immunity: EN55024, EN61000-6-1, EN61000-6-2	
Applicable Standards: Conducted Emissions: Radiated Emissions:	Emissions: EN55032, EN61000-6-3, EN61000-6-4, CISPR11, CISPR22 Immunity: EN55024, EN61000-6-1, EN61000-6-2 Class B, FCC Part 15, Class B (with resistive load)	
Applicable Standards: Conducted Emissions: Radiated Emissions: Harmonic Current Voltage Distortion:	Emissions: EN55032, EN61000-6-3, EN61000-6-4, CISPR11, CISPR22 Immunity: EN55024, EN61000-6-1, EN61000-6-2 Class B, FCC Part 15, Class B (with resistive load) Class B, FCC Part 15, Class B (with resistive load)	
Applicable Standards: Conducted Emissions: Radiated Emissions: Harmonic Current Voltage Distortion: Voltage Fluctuations/Flicker:	Emissions: EN55032, EN61000-6-3, EN61000-6-4, CISPR11, CISPR22 Immunity: EN55024, EN61000-6-1, EN61000-6-2 Class B, FCC Part 15, Class B (with resistive load) Class B, FCC Part 15, Class B (with resistive load) EN61000-3-2, Class A	
Applicable Standards: Conducted Emissions: Radiated Emissions: Harmonic Current Voltage Distortion: Voltage Fluctuations/Flicker: Electrostatic Discharge (ESD) Immunity:	Emissions: EN55032, EN61000-6-3, EN61000-6-4, CISPR11, CISPR22 Immunity: EN55024, EN61000-6-1, EN61000-6-2 Class B, FCC Part 15, Class B (with resistive load) Class B, FCC Part 15, Class B (with resistive load) EN61000-3-2, Class A EN61000-3-3	
Applicable Standards: Conducted Emissions: Radiated Emissions: Harmonic Current Voltage Distortion: Voltage Fluctuations/Flicker: Electrostatic Discharge (ESD) Immunity: Radiated RF Immunity:	Emissions: EN55032, EN61000-6-3, EN61000-6-4, CISPR11, CISPR22 Immunity: EN55024, EN61000-6-1, EN61000-6-2 Class B, FCC Part 15, Class B (with resistive load) Class B, FCC Part 15, Class B (with resistive load) EN61000-3-2, Class A EN61000-3-3 EN61000-4-2, 10KV contact discharge, 20KV air discharge	
Applicable Standards: Conducted Emissions: Radiated Emissions: Harmonic Current Voltage Distortion: Voltage Fluctuations/Flicker: Electrostatic Discharge (ESD) Immunity: Radiated RF Immunity: EFT/Burst Immunity: Line Surge Immunity:	Emissions: EN55032, EN61000-6-3, EN61000-6-4, CISPR11, CISPR22 Immunity: EN55024, EN61000-6-1, EN61000-6-2 Class B, FCC Part 15, Class B (with resistive load) Class B, FCC Part 15, Class B (with resistive load) EN61000-3-2, Class A EN61000-3-3 EN61000-4-2, 10KV contact discharge, 20KV air discharge EN61000-4-3, 10V/m 80-1000MHz, 3V/m 1-2.7GHz, 80% 1KHz AM	
Applicable Standards: Conducted Emissions: Radiated Emissions: Harmonic Current Voltage Distortion: Voltage Fluctuations/Flicker: Electrostatic Discharge (ESD) Immunity: Radiated RF Immunity: EFT/Burst Immunity: Line Surge Immunity: Conducted RF Immunity:	Emissions: EN55032, EN61000-6-3, EN61000-6-4, CISPR11, CISPR22 Immunity: EN55024, EN61000-6-1, EN61000-6-2 Class B, FCC Part 15, Class B (with resistive load) Class B, FCC Part 15, Class B (with resistive load) EN61000-3-2, Class A EN61000-3-3 EN61000-4-2, 10KV contact discharge, 20KV air discharge EN61000-4-3, 10V/m 80-1000MHz, 3V/m 1-2.7GHz, 80% 1KHz AM EN61000-4-4, 4KV/100kHz.	
Applicable Standards: Conducted Emissions: Radiated Emissions: Harmonic Current Voltage Distortion: Voltage Fluctuations/Flicker: Electrostatic Discharge (ESD) Immunity: Radiated RF Immunity: EFT/Burst Immunity: Line Surge Immunity: Conducted RF Immunity: Power Frequency Magnetic Field Immunity:	Emissions: EN55032, EN61000-6-3, EN61000-6-4, CISPR11, CISPR22 Immunity: EN55024, EN61000-6-1, EN61000-6-2 Class B, FCC Part 15, Class B (with resistive load) Class B, FCC Part 15, Class B (with resistive load) EN61000-3-2, Class A EN61000-3-3 EN61000-4-2, 10KV contact discharge, 20KV air discharge EN61000-4-3, 10V/m 80-1000MHz, 3V/m 1-2.7GHz, 80% 1KHz AM EN61000-4-4, 4KV/100kHz. EN61000-4-5, 2KV differential, 4KV common-mode EN61000-4-6, 3VRMS, 80% 1KHz AM EN61000-4-8, 3A/m	
Applicable Standards: Conducted Emissions:	Emissions: EN55032, EN61000-6-3, EN61000-6-4, CISPR11, CISPR22 Immunity: EN55024, EN61000-6-1, EN61000-6-2 Class B, FCC Part 15, Class B (with resistive load) Class B, FCC Part 15, Class B (with resistive load) EN61000-3-2, Class A EN61000-3-3 EN61000-4-2, 10KV contact discharge, 20KV air discharge EN61000-4-3, 10V/m 80-1000MHz, 3V/m 1-2.7GHz, 80% 1KHz AM EN61000-4-5, 2KV differential, 4KV common-mode EN61000-4-6, 3VRMS, 80% 1KHz AM	
Applicable Standards: Conducted Emissions: Radiated Emissions: Harmonic Current Voltage Distortion: Voltage Fluctuations/Flicker: Electrostatic Discharge (ESD) Immunity: Radiated RF Immunity: EFT/Burst Immunity: Line Surge Immunity: Conducted RF Immunity: Power Frequency Magnetic Field Immunity:	Emissions: EN55032, EN61000-6-3, EN61000-6-4, CISPR11, CISPR22 Immunity: EN55024, EN61000-6-1, EN61000-6-2 Class B, FCC Part 15, Class B (with resistive load) Class B, FCC Part 15, Class B (with resistive load) EN61000-3-2, Class A EN61000-3-3 EN61000-4-2, 10KV contact discharge, 20KV air discharge EN61000-4-3, 10V/m 80-1000MHz, 3V/m 1-2.7GHz, 80% 1KHz AM EN61000-4-4, 4KV/100kHz. EN61000-4-5, 2KV differential, 4KV common-mode EN61000-4-6, 3VRMS, 80% 1KHz AM EN61000-4-8, 3A/m	
Radiated Emissions: Harmonic Current Voltage Distortion: Voltage Fluctuations/Flicker: Electrostatic Discharge (ESD) Immunity: Radiated RF Immunity: EFT/Burst Immunity: Line Surge Immunity: Conducted RF Immunity: Power Frequency Magnetic Field Immunity: Voltage Dip Immunity:	Emissions: EN55032, EN61000-6-3, EN61000-6-4, CISPR11, CISPR22 Immunity: EN55024, EN61000-6-1, EN61000-6-2 Class B, FCC Part 15, Class B (with resistive load) Class B, FCC Part 15, Class B (with resistive load) EN61000-3-2, Class A EN61000-3-3 EN61000-4-2, 10KV contact discharge, 20KV air discharge EN61000-4-3, 10V/m 80-1000MHz, 3V/m 1-2.7GHz, 80% 1KHz AM EN61000-4-4, 4KV/100kHz. EN61000-4-5, 2KV differential, 4KV common-mode EN61000-4-6, 3VRMS, 80% 1KHz AM EN61000-4-8, 3A/m	



http://www.globtek.com/iso-certificates.php

Delivering leading edge, innovative power solutions for more than 30 years....

Mechanical Options:	
	Hybrid: Desktop inlet or changeable blades for wall-plug-in style, Class I or Class II input Label and/or pad printed and/or laser-etched into case
I Options	
emoval of LED (cost reductio	n or aesthetic purpose)
ustom cordsets, various corda	age types, and connector types
ustom markings	
	lity for motors or other high peak current loads. (Available up to 120W for 1 second at nameplat ssible for limited input voltage range, or larger allowed voltage dip.)
educed leakage current	
ghtened output voltage tolera	nce
educed output ripple level	
educed output power rating	
gh reliability PCB laminate w	ith plated through-holes for IPC610 Class 2 compliance
w temperature option, down	to -40°C
pecial housing and cordset co	olors
Back EMF" upgrade, for moto	r loads and other high inductance applications with reverse energy flow requirements
proved ingress protection (IF	r) rating
Connectors	
	emoval of LED (cost reduction ustom cordsets, various corda ustom markings nort term output surge capabi ltage range. Higher levels po educed leakage current ghtened output voltage tolera educed output ripple level educed output power rating gh reliability PCB laminate wi w temperature option, down becial housing and cordset co Back EMF" upgrade, for moto uproved ingress protection (IF

 Please visit our real-time listing of mating connector product offering: https://en.globtek.com/news/high-current-coaxial-barrel-plug-jacks-for-high-wattage-power-supplies



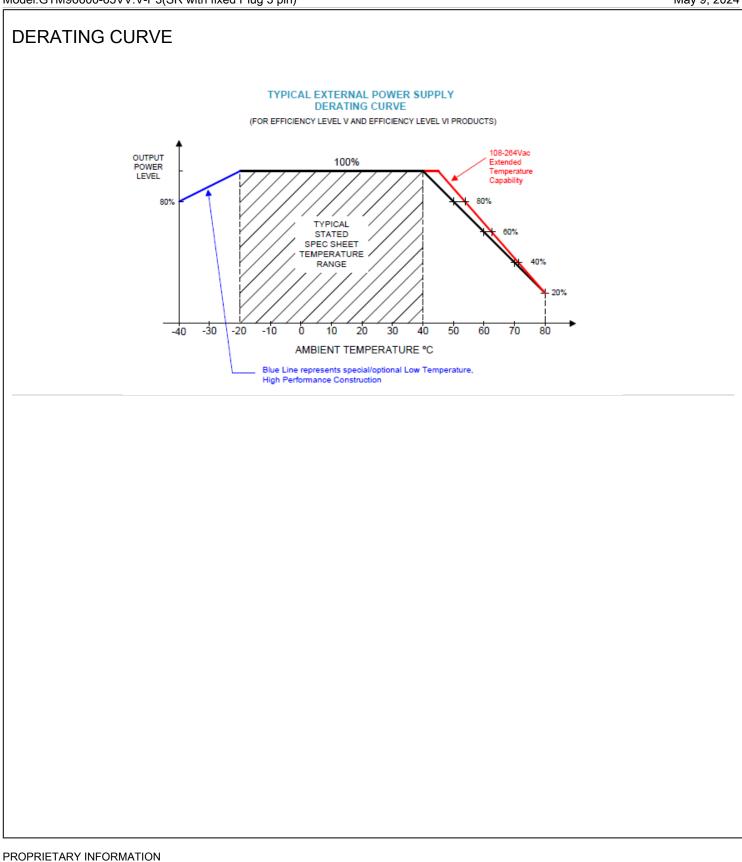
http://www.globtek.com/iso-certificates.php

"Your power partner"

Delivering leading edge, innovative power solutions for more than 30 years....

Model:GTM96600-65VV.V-P3(SR with fixed Plug 3 pin)

May 9, 2024



PROPRIETARY OF GLOBTEK, INC. ANY REPRODUCTION, DISCLOSURE OR USE OF THIS DRAWING, IN WHOLE OR IN PART, IS HEREBY PROHIBITED EXCEPT AS SPECIFIED IN WRITING BY GLOBTEK, INC. https://www.globtek.com/ds/dt8Q9v4k4HK/Z6PeG6hNP6x.html



http://www.globtek.com/iso-certificates.php

"Your power partner"

Delivering leading edge, innovative power solutions for more than 30 years....

Model:GTM96600-65VV.V-P3(SR with fixed Plug 3 pin)

May 9, 2024

INPUT CONFIGURATION

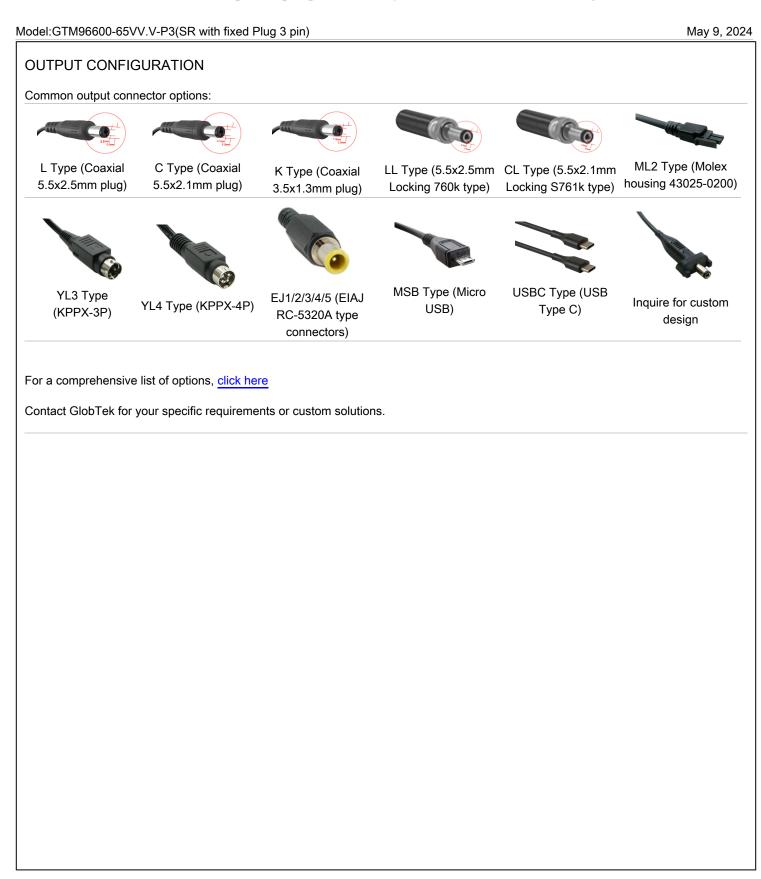
Description

See "Blade/Cord Installed" section. Contact GlobTek for customization requests such as Molded country plugs, Molex or TE connectors, or IEC connectors mounted on any type of cable in any customer specified lengths.



http://www.globtek.com/iso-certificates.php

Delivering leading edge, innovative power solutions for more than 30 years....





http://www.globtek.com/iso-certificates.php

"Your power partner"

Delivering leading edge, innovative power solutions for more than 30 years....

Model:GTM96600-65VV.V-P3(SR with fixed Plug 3 pin)

ogo	Description	
No Logo Applicable	IEC 61558-1:2005+A1, IEC 61558-2-16:2009+A1	
Entertek 4007 497	Conforms to UL Std. 1310 CLASS 2 Power Units Cert. to CSA Std. C22.2 NO 223 (36 volts only)	
IP68	Ingress Protection: ?IP68 to IEC60529:2001 Totally dust tight and Protected against long periods of immersion under pressure	
6	Morocco SDoC declaration http://www.globtek.info/certs/Morocco%20SDoC%20Declaration/	
S ntertek	S-Mark Certificate EN 60601-1:2006+A1+A12, EN 60601-1-11:2015	
UK CA	UKCA Certification	
DO NOT REMOVE THE TAG WARNING/ADVERTISEMENT RISK OF ELECTRIC SHOCK DRY LOCATION USE ONLY FOR INDOOR USE ONLY Risque de choc electrique Utilisation endroit sec Pour une utilisation en interieur See instructions if the input plug does not fit the power outlet	UL1310 Warning Label Up To 36 Volts with plugs	