

"Your power partner"

http://www.globtek.com/iso-certificates.php

Delivering leading edge, innovative power solutions for more than 30 years....

Model:GTM96900P90VV.V-TP3(SR with fixed Plug 3 pin)

May 4, 2024

GTM96900P90VV.V-TP3(SR with fixed Plug 3 pin)

Information

Model Number	GTM96900P90VV.V-TP3(SR with fixed Plug 3 pin)
	GTM96900P90VV.V-TP3(SR with fixed Plug 3 pin), ICT/ITE Power Supply, 60601-1-4th
	Ed. , Desktop/External, Regulated Switchmode AC-DC Power Supply AC Adaptor, , Input
	Rating: 100-240V~, 50-60 Hz, See "Blade/Cord Installed" section. Contact GlobTek for
	customization requests such as Molded country plugs, Molex or TE connectors, or IEC
Description	connectors mounted on any type of cable in any customer specified lengths., Output
	Rating: 90 Watts, Power rating with convection cooling (W), 12-54V in 0.1V increments,
	Approvals: S-Mark 62368; IRAM; UKCA; Conforms to 62368-1; LPS 60950; VCCI; Patent
	US9838207B2; EAC; IP42; cETLus; CB 60950; ETL; WEEE; Ukraine; RoHS; Level VI;
	China RoHS; CE; PSE; PSE; PSE; Morocco; S-Mark; CB 61347; CB 60601-1; CB 62368;
Model Picture	
Agency Documents	http://www.globtek.info/certs/GTM96900P90VV.V/
CE EC-Declaration	https://www.globtek.com/pdf/ec_declaration/a0O3a00000M5xiJEAR
RoHS/RoHS2 Declaration	https://www.globtek.com/pdf/rohs_cert/a0O3a00000M5xiJEAR
REACH Declaration	https://www.globtek.com/pdf/iso_certificates/REACH.pdf
Conflict Minerals Declaration	https://www.globtek.com/pdf/conflict-minerals.pdf



"Your power partner" http://www.globtek.com/iso-certificates.php

Delivering leading edge, innovative power solutions for more than 30 years....

Model:GTM96900P90VV.V-TP3(SR with fixed Plug 3 pin)

May 4, 2024

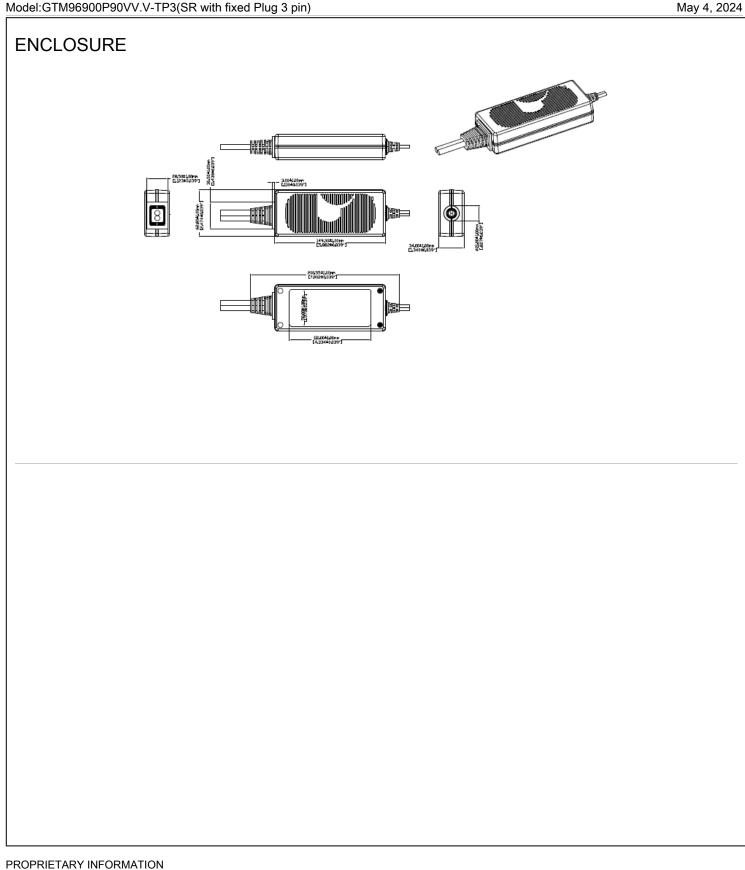
Туре	Desktop/External
Technology	Regulated Switchmode AC-DC Power Supply AC Adaptor
Category	ICT/ITE Power Supply
Input Voltage	100-240V~, 50-60 Hz
I/P Amps (A)	1.5A
Wattage (W)	90.0
Vout Range (V)	12-54
Efficiency Level	USA DOE Level VI / Eco-design Directive 2009/125/EC, (EU) 2019/1782
Ingress Protection	IP42
Size (mm)	149.3 x 62.8 x 34.0 +/-1.0



http://www.globtek.com/iso-certificates.php

Delivering leading edge, innovative power solutions for more than 30 years....

Model:GTM96900P90VV.V-TP3(SR with fixed Plug 3 pin)





"Your power partner" http://www.globtek.com/iso-certificates.php

Delivering leading edge, innovative power solutions for more than 30 years....

Model:GTM96900P90VV.V-TP3(S	R with fixed Plug 3 pin)			May 4, 2024
RATING TABLE				
Model Number	Voltage	Amps(A)	Watts(W)	RFQ
GTM96900P9019-TP3Z	19 V	4.73	89.87	<u>RFQ</u>
GTM96900P9019-TP3	19 V	4.73	89.87	<u>RFQ</u>



Model:GTM96900P90VV.V-TP3(SR with fixed Plug 3 pin)

www.globtek.com

http://www.globtek.com/iso-certificates.php

May 4, 2024

Delivering leading edge, innovative power solutions for more than 30 years....

SPECIFICATIONS	
Input	
Input Voltage:	Specified: 90-264VAC, Nameplate: 100-240VAC 100% rated load current for 90-264VAC 90% rated load current for 85-264VAC 100% rated load current for 90-370VDC
Input Frequency:	Specified: 47-63Hz, Nameplate: 50-60Hz
Power Factor:	0.90 min. @ 230VAC, 0.97 min. @ 115VAC
No Load Input Power:	< 150mW @ 115/230VAC
Inrush Current:	< 65A @ 115VAC, < 130A @ 230VAC (cold start)
Efficiency:	DoE Level VI and EU CoC Tier 2 compliant
Output	
Turn-on Delay:	1 second typ.
Output Regulation:	± 4% (measured at output connector)
Line Regulation:	± 0.5% typ. (measured at output connector, full load)
Ripple:	1% or 200mV, whichever is greater (using a 47µF low capacitor, measured @ 20MHz BW, at output conner
Startup Overshoot:	5% max

0	
Ripple:	1% or 200mV, whichever is greater (using a 47μF low-ESR cap + 0.1μF ceramic capacitor, measured @ 20MHz BW, at output connector)
Startup Overshoot:	5% max.
Transient Response:	5% max. deviation, 1ms typ. recovery time (with 25% to 50% load step)
Hold-up Time:	20ms min.
Power Indicator:	Green LED
Switching Frequency:	Variable, 25KHz - 125KHz, depending on load
Output Type:	Z-suffix only: IEC62368-1 Limited Power Source (LPS), 8A and 100W max.

Protections

Input Protection:	300VAC MOV transient suppressor, input line fusing
Over-Current Protection (Non-LPS Version):	110 - 160% of rated output current, auto-restart
Over-Current Protection: (LPS "Z" Version)	Overload limited to less than 8A and less than 100W, auto-restart
Short-Circuit Protection:	Auto-restart
Over-Voltage Protection:	110 - 135% (60V max for models rated 45 - 54V), full load condition, latched off, cycle AC to reset
Over-Temperature Protection	On-chip temperature sensor (integrated in primary-side switching controller), shut down at $Tj = \sim 150^{\circ}$ C, restart at $Tj = \sim 140^{\circ}$ C

Environmental

PROPRIETARY INFORMATION

PROPRIETARY OF GLOBTEK, INC. ANY REPRODUCTION, DISCLOSURE OR USE OF THIS DRAWING, IN WHOLE OR IN PART, IS HEREBY PROHIBITED Page 5 of 13 EXCEPT AS SPECIFIED IN WRITING BY GLOBTEK, INC.



"Your power partner" http://www.globtek.com/iso-certificates.php

Delivering leading edge, innovative power solutions for more than 30 years....

NCTM06000P00\/////TP3(SP with fixed Plug 3 pip)

Iodel:GTM96900P90VV.V-TP3(SR with fixed		May 4, 202
MTBF:	1,500,000 hours @ 25°C ambient, full load (Telcordia SR-332, Issue 3)	
Operating Temperature:	-10°C to 40°C (full load)	
Storage Temperature:	-30°C to 80°C	
Humidity:	0% to 95% relative humidity, non-condensing	
Altitude:	5000m	
Cooling:	Convection	
RoHS:	Complies with EU 2011/65/EU and China SJ/T 11363-2006	
	Regarding operating temperature	
Note 1:	a. See below de-rating table for output power capability at alternate temperatu	ure
	b. Extended low-end temperature range available as a custom option	
Dielectric Withstand Voltage:	4000VAC or 5656VDC from input to output	
Dielectric Withstand Voltage:	3000VAC or 4242VDC from input to earth (Class I models only)	
	Class I: 20µA max.	
Touch Current:	Class II: 70µA max.	
	Class I: 300µA max.	
Earth Leakage Current	Class II: N/A	
Means of Protection:	2 x MOPP	
	Class I: C6 or C14 inlet (output negative tied to Earth contact)	
Output Isolation Options:	Class II: C8 or C18 inlet	
Output Isolation Options.	Class II FE: C6 or C14 inlet (output isolated from Earth contact)	
	Review isolation options by reading our white paper PSU Isolation and Identit	<u>y</u> .
Primary-to-Secondary Bridging Capacitors:	Two IEC60384-14 Class Y1 capacitors	
Earth Continuity Test:	< 0.1 Ω between earth pin (on AC inlet) and PCB termination point (Class I mo	odels only)
Compliant Standards:	See listing at end of this datasheet for specific standards	

EMC

Applicable Standards:	Medical: EN60601-1-2, 4th edition Emissions: EN55032, EN61000-6-3, EN61000-6-4, CISPR11, CISPR22 Immunity: EN55024, EN61000-6-1, EN61000-6-2
Conducted Emissions:	Class B, FCC Part 15, Class B (with resistive load)
Radiated Emissions:	Class B, FCC Part 15, Class B (with resistive load)
Harmonic Current Voltage Distortion:	EN61000-3-2, Class A
Voltage Fluctuations/Flicker:	EN61000-3-3
Electrostatic Discharge (ESD) Immunity:	EN61000-4-2, 10KV contact discharge, 18KV air discharge
Radiated RF Immunity:	EN61000-4-3, 10V/m 80-1000MHz, 3V/m 1-2.7GHz, 80% 1KHz AM
EFT/Burst Immunity:	EN61000-4-4, 4KV/100kHz.
Line Surge Immunity:	EN61000-4-5, 2KV differential, 4KV common-mode
Conducted RF Immunity:	EN61000-4-6, 3VRMS, 80% 1KHz AM
Power Frequency Magnetic Field Immunity:	EN61000-4-8, 3A/m

PROPRIETARY INFORMATION

PROPRIETARY OF GLOBTEK, INC. ANY REPRODUCTION, DISCLOSURE OR USE OF THIS DRAWING, IN WHOLE OR IN PART, IS HEREBY PROHIBITED Page 6 of 13 EXCEPT AS SPECIFIED IN WRITING BY GLOBTEK, INC.

https://www.globtek.com/ds/U8RVvCRaZPz/nJsBjKnpieK.html



Your power partner

http://www.globtek.com/iso-certificates.php

Delivering leading edge, innovative power solutions for more than 30 years....

Model:GTM96900P90VV.V-TP3(SR with fixed Plug 3 pin)

May 4, 2024

Voltage Dip Immunity:	EN61000-4-11
Enclosure	
Housing:	High impact plastic, 94V0 polycarbonate, non-vented
Size:	149.4 * 62.6 * 33.5mm, ± 1.0mm
AC Input Mechanical Options:	C6, C8, C14, or C18 IEC inlet

Special Options

- 1. IEC62368-1 Limited Power Source (LPS) version (add Z suffix)
- 2. Reduced leakage current to meet IEC60601-1 Type-CF limits
- 3. Improved EN61000-4-5 line surge immunity (3KV differential, 5KV common-mode)

- 4. Reduced harmonic current levels for LED lighting (EN61000-3-2 Class C), available in three load ranges: 27-45W, 40-60W, and 60-90W
- 5. Ruggedized construction with improved shock and vibration resistance
- 6. Compliance to IPC-600, IPC-610, IPC-6012 Class 2 or 3
- 7. Short term output surge capability for motors or other high peak current loads (non-LPS version only)
- 8. Custom cordsets, special cordage and connector types
- 9. Custom housing markings
- 10. Custom housing/cordage colors
- 11. Tightened output voltage tolerance
- 12. Reduced output ripple level
- Reduced output power rating
- 14. Low temperature option, down to -40°C
- 15. Epoxy potted version "P2" or "P3" suffix, with flying wires or custom cables
- 16. "Back EMF" upgrade, for motor loads and other high inductance applications with reverse energy flow requirements
- 17. Improved ingress protection (IP) rating

Output Connectors

- Several output connector options are available with various output current ratings. GlobTek can supply 10A rated 2.1mm and 2.5mm style DC Power Jacks, to complement our 10A output rated 2.1mm and 2.5mm DC power plugs used on our output cordsets.
- Please visit our real-time listing of mating connector product offering: https://en.globtek.com/news/high-current-coaxial-barrel-plug-jacks-for-high-wattage-power-supplies



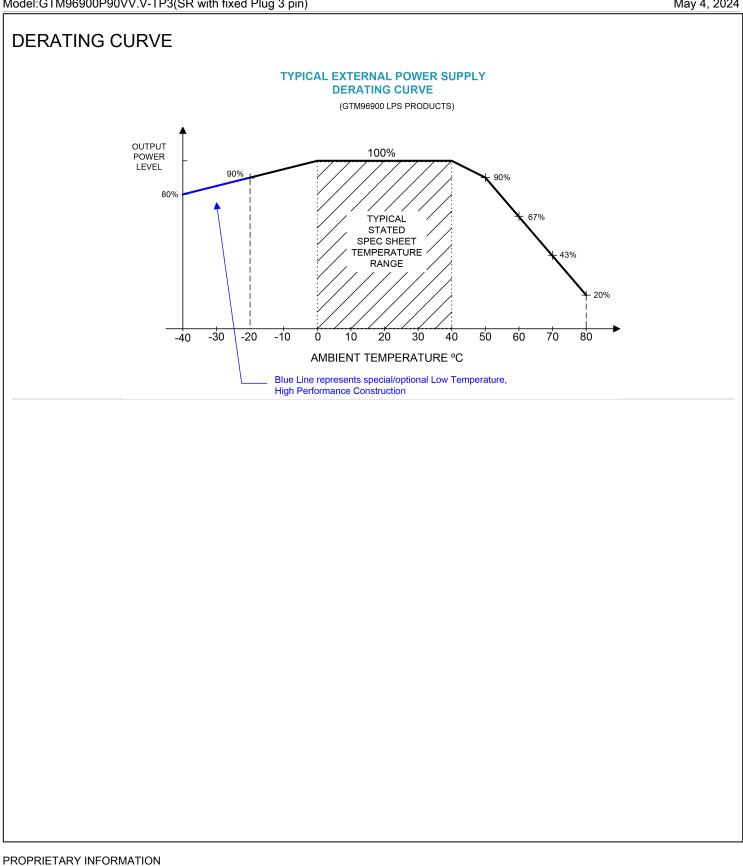
"Your power partner"

http://www.globtek.com/iso-certificates.php

Delivering leading edge, innovative power solutions for more than 30 years....

Model:GTM96900P90VV.V-TP3(SR with fixed Plug 3 pin)

May 4, 2024



PROPRIETARY OF GLOBTEK, INC. ANY REPRODUCTION, DISCLOSURE OR USE OF THIS DRAWING, IN WHOLE OR IN PART, IS HEREBY PROHIBITED Page 8 of 13 EXCEPT AS SPECIFIED IN WRITING BY GLOBTEK, INC. https://www.globtek.com/ds/U8RVvCRaZPz/nJsBjKnpieK.html



http://www.globtek.com/iso-certificates.php

"Your power partner"

Delivering leading edge, innovative power solutions for more than 30 years....

Model:GTM96900P90VV.V-TP3(SR with fixed Plug 3 pin)

May 4, 2024

INPUT CONFIGURATION

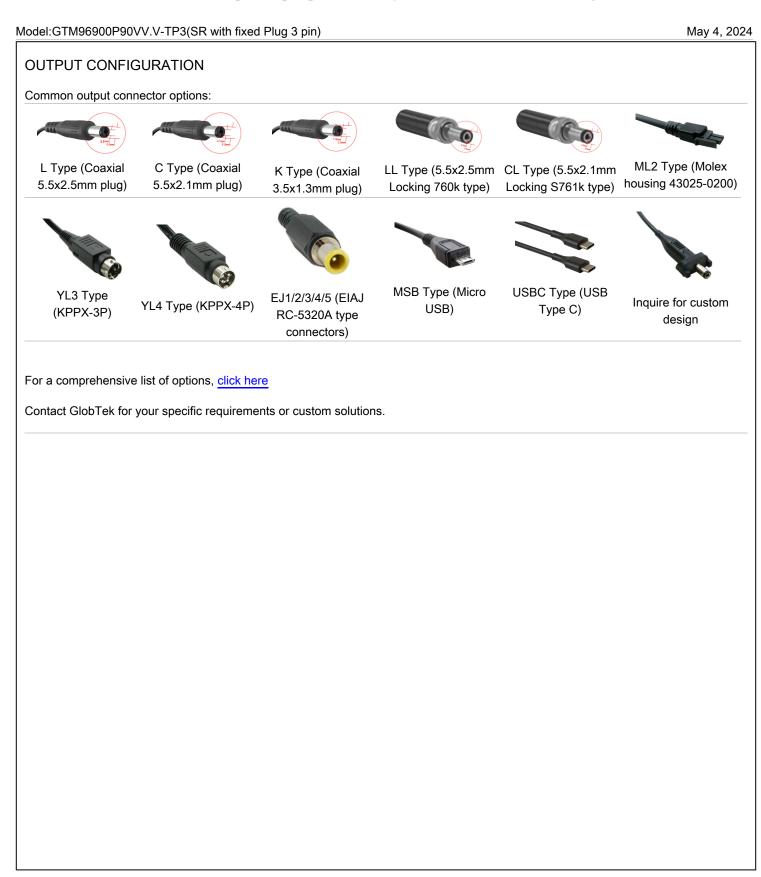
Description

See "Blade/Cord Installed" section. Contact GlobTek for customization requests such as Molded country plugs, Molex or TE connectors, or IEC connectors mounted on any type of cable in any customer specified lengths.



http://www.globtek.com/iso-certificates.php

Delivering leading edge, innovative power solutions for more than 30 years....





http://www.globtek.com/iso-certificates.php

"Your power partner"

Delivering leading edge, innovative power solutions for more than 30 years....

Model:GTM96900P90VV.V-TP3(SR with fixed Plug 3 pin)

May 4, 2024

₋ogo	Description
No Logo Applicable	CB for IEC 60601-1:2006/A1:2013+A12:2014 IEC 60601-1-11:2015
No Logo Applicable	CB for IEC 60950-1:2005 (Second Edition) + Am 1:2009 + Am 2:2013
No Logo Applicable	CB for IEC61347-1:2015 + A1:2017 IEC61347-2-13:2014, A1:2016
No Logo Applicable	CB for IEC 62368-1:2014 (Second Edition)
CE	Test standard: EN 55032: 2012+AC: 2013 EN 61000-3-2:2014 EN 61000-3-3:2013 EN 55024:2010 EN 60601-1-2:2015
3	CHINA SJ/T 11364-2014, China RoHS Chart: http://www.globtek.com/pdf/F-GT-DJD-8.4.1-006%20China%20RoHS%20Declaration%205-20-22.p
Conforms to UL STD. 60950-1 Certified to CSA STD C22.2 NO.60950-1	Conforms to UL STD. 60950-1 Certified to CSA STD C22.2 NO.60950-1
Conforms to UL STD. 62368-1 Certified to CSA STD C22.2 NO.62368-1	Conforms to UL STD. 62368-1 Certified to CSA STD C22.2 NO.62368-1
EHE	Declaration ДС № ЕАЭС N RU Д-US.KA01.B.10453_19 Custom Union of Russia, Belarus and Kazakhstan http://www.globtek.com/redirect/?loc=gost-certificate-eac-declaration

PROPRIETARY INFORMATION

PROPRIETARY OF GLOBTEK, INC. ANY REPRODUCTION, DISCLOSURE OR USE OF THIS DRAWING, IN WHOLE OR IN PART, IS HEREBY PROHIBITED Page 11 of 13 EXCEPT AS SPECIFIED IN WRITING BY GLOBTEK, INC.

https://www.globtek.com/ds/U8RVvCRaZPz/nJsBjKnpieK.html



"Your power partner" http://www.globtek.com/iso-certificates.php

Delivering leading edge, innovative power solutions for more than 30 years....

Intertek	Information Technology Equipment Safety Part 1: General Requirements >Valid without technical revision: 01Jan2022< [UL 60950-1:2007 Ed.2 +R:14Oct2014]
凸	Indoor Use Only - Mark is on the label or Molded in the case
IP42	Ingress Protection: ?IP42 to IEC60529:2001 Protection against granular foreign bodies - Protected against direct sprays up to 15o from the vertical Optional
DC-E-G71-005.1 PRECAUCION: PARA USO EN EQUIPOS ELECTRONICOS SOLAMENTE	IRAM certificate DC-E-G71-005.1 to IEC 62368-1:2014
GlobTek, Inc.	JAPAN TUV R-PSE, Cert. No. JD 50469658, to J62368-1(H30) , J55032(H29),J3000(H25)[15V or less]. Please reference the following website for guidelines on PSE regulations: https://www.globtek.com/r2/Szj4Vb
GlobTek, Inc.	JAPAN TUV R-PSE, Cert. No. JD 50469658, to J62368-1(H30) , J55032(H29),J3000(H25)[DC15?30V]. Please reference the following website for guidelines on PSE regulations: <u>https://www.globtek.com/r2/Szj4Vb</u>
GlobTek, Inc.	JAPAN TUV R-PSE, Cert. No. JD 50469658, to J62368-1(H30) , J55032(H29),J3000(H25)[DC30?60V]. Please reference the following website for guidelines on PSE regulations: <u>https://www.globtek.com/r2/Szj4Vb</u>
	Efficiency: complies to section 301 of Energy Independence and Security Act (EISA) complies with Energy Star tier 2 (North America), ECP tier 2 (China), MEPS tier 2 (Australia), Code of Conduct (Europe)
LPS	Limited Power Source if Z suffix on model number

PROPRIETARY INFORMATION
PROPRIETARY OF GLOBTEK, INC. ANY REPRODUCTION, DISCLOSURE OR USE OF THIS DRAWING, IN WHOLE OR IN PART, IS HEREBY PROHIBITED
EXCEPT AS SPECIFIED IN WRITING BY GLOBTEK, INC.
https://www.globtek.com/ds/U8RVyCRaZPz/nJsBjKnpieK.html



"Your power partner"

http://www.globtek.com/iso-certificates.php

Delivering leading edge, innovative power solutions for more than 30 years....

del:CTM06000P00\/////TP3/SP with fixed Plug 3 pip)

	SR with fixed Plug 3 pin)	May 4, 202
6	Morocco SDoC declaration http://www.globtek.info/certs/Morocco%20SDoC%20Declaration/	
Patent pending	Patent pending	
RoHS	Specifications of directive 2011/65/EU Annex VI (ROHS-2) with amendment 2015/80 http://www.ce-mark.com/Rohs%20final.pdf	63-EU (ROHS-3)
S Intertek	S-Mark Certificate EN 60601-1:2006 + A1:2013 + A12:2014 EN 60601-1-11:2015 (<u>http://www.intertek.com/marks/s/</u>)	
(S) Intertek	S-Mark Certificate EN 62368-1:2014 + A11 (<u>http://www.intertek.com/marks/s/</u>)	
RoHS000158101/07 RoHS Symbol Series NO. Class NO for production	Serial Number Information	
UK CA	UKCA Certification	
10276	Ukraine UKRSepro (Document: <u>www.globtek.com/html/iso_certificates/GT_Ukraine.</u>	<u>pdf</u>)
IV@I	Japan: Voluntary Control Council for Interference (VCCI)	
X	WEEE: Complies with EU 2012/19/EU (<u>http://ec.europa.eu/environment/waste/weee</u> Mark is on the label or Molded in the case	e/index_en.htm)

PROPRIETARY INFORMATION

PROPRIETARY OF GLOBTEK, INC. ANY REPRODUCTION, DISCLOSURE OR USE OF THIS DRAWING, IN WHOLE OR IN PART, IS HEREBY PROHIBITED Page 13 of 13 EXCEPT AS SPECIFIED IN WRITING BY GLOBTEK, INC.

https://www.globtek.com/ds/U8RVvCRaZPz/nJsBjKnpieK.html